
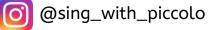
Head Shoulders Knees and Toes



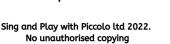
<u>Sing along</u> to the track



sing with piccolo




www.piccolomusic.co.uk






Spotify[®]

YouTube












Head, shoulders knees and toes, knees and toes Head, shoulders knees and toes, knees and toes And eyes and ears and a mouth and a nose Head, shoulders knees and toes, knees and toes

















Let's have a bit of fun and use a different sound for each part of your body Starting with a 'ruff' for your head



with piccolo

sing with piccolo

Spot

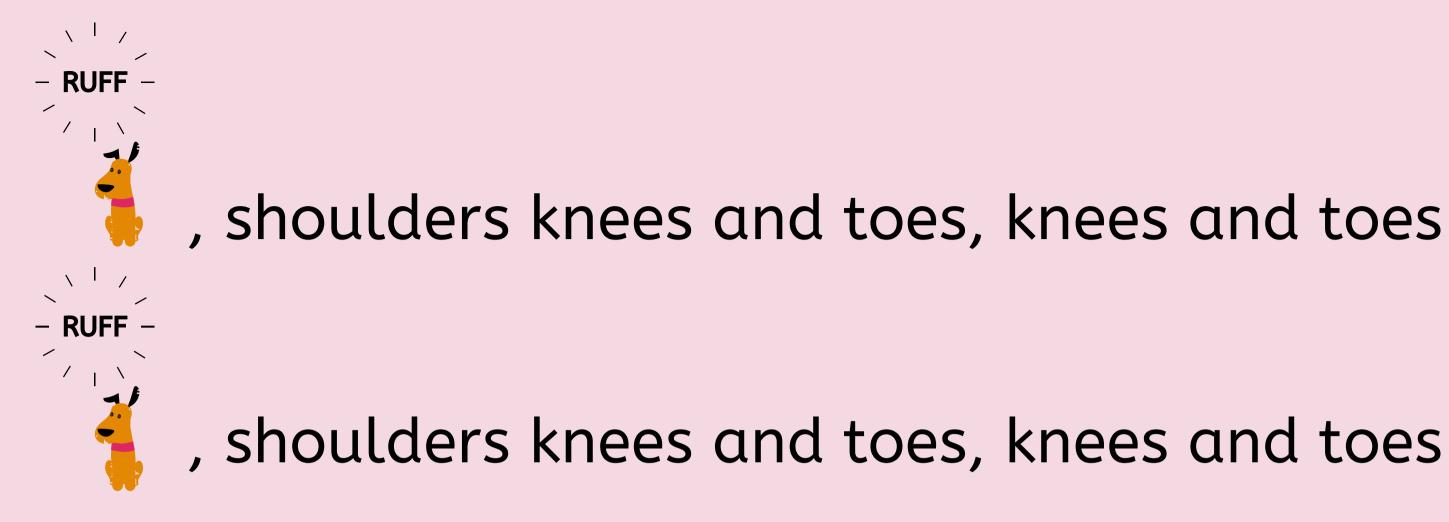
νουΤυ











And eyes and ears and a mouth and a nose

- RUFF

, shoulders, knees and toes, knees and toes
















knees and toes, knees and toes



knees and toes, knees and toes

And eyes and ears and a mouth and a nose



knees and toes, knees and toes













And eyes and ears and a mouth and a nose













And eyes and ears and a mouth and a nose











00 and ears and a mouth and a nose And















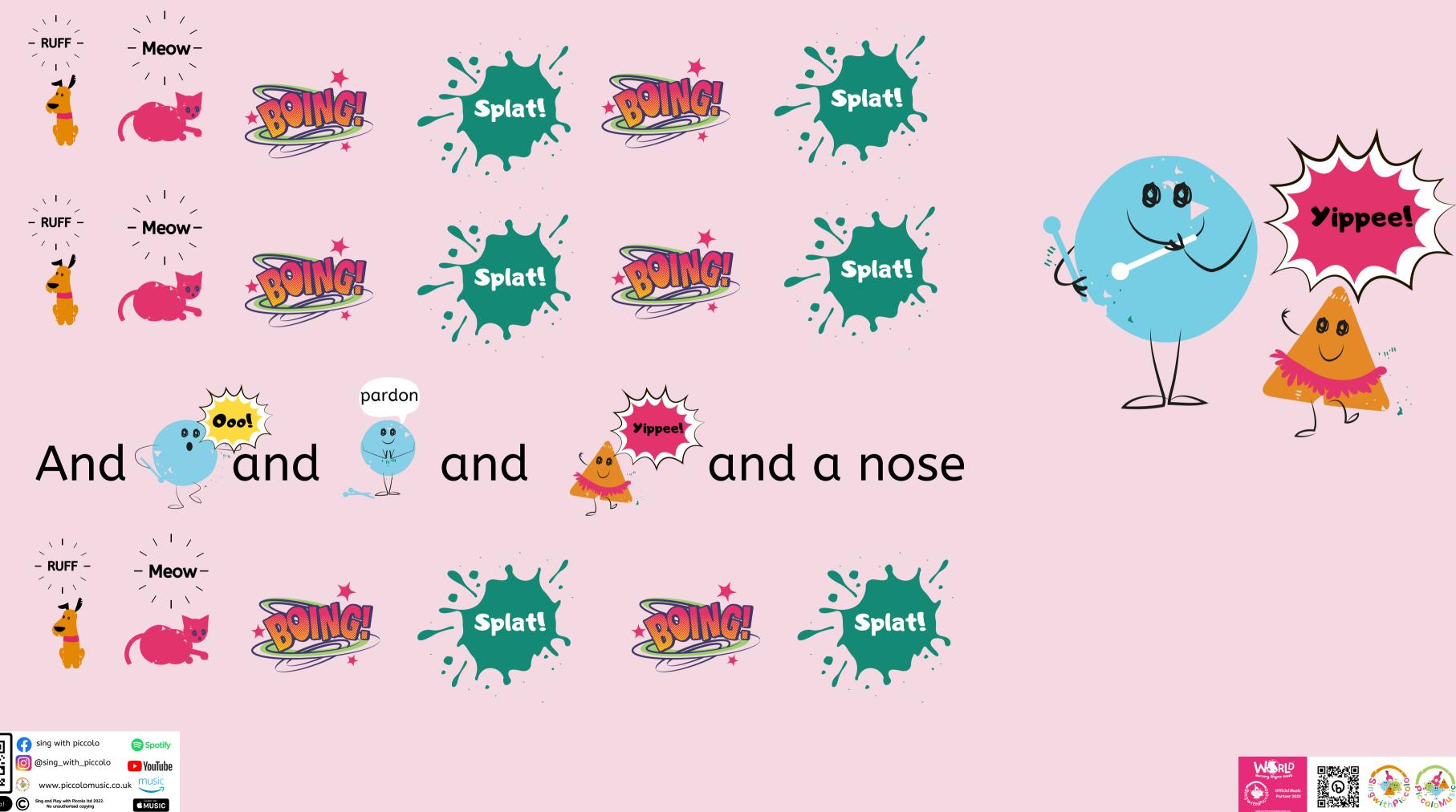















Head, shoulders knees and toes, knees and toes Head, shoulders knees and toes, knees and toes And eyes and ears and a mouth and a nose Head, shoulders knees and toes, knees and toes



















Head, shoulders knees and toes, knees and toes Head, shoulders knees and toes, knees and toes And eyes and ears and a mouth and a nose Head, shoulders knees and toes, knees and toes





Okay, Let's go even faster!













Head, shoulders knees and toes, knees and toes Head, shoulders knees and toes, knees and toes And eyes and ears and a mouth and a nose Head, shoulders knees and toes, knees and toes



Let's have a bit of fun and use a different sound for each part of your body

Starting with a 'ruff' for your head

Ruff, shoulders knees and toes, knees and toes Ruff, shoulders knees and toes, knees and toes And eyes and ears and a mouth and a nose Ruff, shoulders, knees and toes, knees and toes

Ruff, meow knees and toes, knees and toes Ruff, meow knees and toes, knees and toes And eyes and ears and a mouth and a nose Ruff, meow knees and toes

Ruff, meow boing toes, boing toes Ruff, meow boing toes, boing toes And eyes and ears and a mouth and a nose Ruff, meow boing toes, boing toes



Ruff, meow boing splat, boing splat Ruff, meow boing splat, boing splat And eyes and ears and a mouth and a nose Ruff, meow boing splat, boing splat

Ruff, meow boing splat, boing splat Ruff, meow boing splat, boing splat And Ooo and ears and a mouth and a nose Ruff, meow boing splat, boing splat

Ruff, meow boing splat, boing splat Ruff, meow boing splat, boing splat And Ooo and Pardon and a mouth and a nose Ruff, meow boing splat, boing splat

Ruff, meow boing splat, boing splat Ruff, meow boing splat, boing splat And Ooo and Pardon Yippee and a nose Ruff, meow boing splat, boing splat

Ruff, meow boing splat, boing splat Ruff, meow boing splat, boing splat and Ooo and Pardon Yippee and Achoo Ruff, meow boing splat, boing splat Head shoulders knees and toes, knees and toes







Head shoulders knees and toes, knees and toes Head shoulders knees and toes, knees and toes And eyes and ears and a mouth and a nose Head shoulders knees and toes, knees and toes Head shoulders knees and toes, knees and toes

Okay, Let's go even faster

Head shoulders knees and toes, knees and toes Head shoulders knees and toes, knees and toes And eyes and ears and a mouth and a nose Head shoulders knees and toes, knees and toes Head shoulders knees and toes, knees and toes



Eyes = 000

Ears = Pardon

Toes = Spla







Head, Shoulders, Knees and Toes...



<u>Sing along</u> to the track

Spotify[®]

YouTube

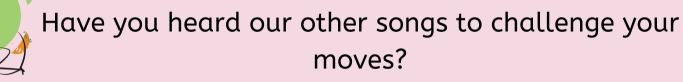
Brain Challenge



page

Once you have conquered these sounds, why not come up with some sounds of your own. You could base them on a particular topic like animal sounds or transport.

Other songs to move your body



<u>Two Things</u> - two actions at the same time **Boogie Woogie** - dance moving different parts of your body - watch the video on YouTube Them Hands - another warm up song Can you do it too? - another double action challenge



Can you sing the song backwards?

Try each section first, then the whole song. Toes, knees, shoulders, head, shoulders, head (repeat)

And nose, mouth, and ears and eyes Toes, knees, shoulders head, shoulders, head Nose, mouth, ears and eyes, ears and eyes Nose, mouth, ears and eyes, ears and eyes and the rest is over to you...



sing with piccolo

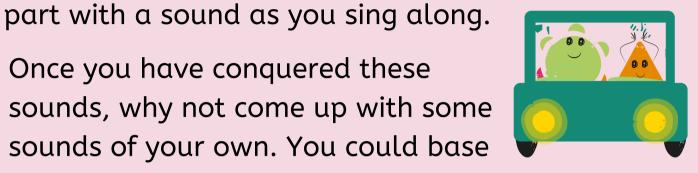
Sing_with_piccolo



Sing and Play with Piccolo ltd 2022

Car Journey Sing a long

Our version of Head, shoulders knees and toes encourages you to replace each body



How many other languages can you sing this in? We'll start you off...

La tête, les épaules, genoux et pieds - French

Cabeza y hombros, rodillas y pies, rodillas y pies. - Spanish



头 (tóu) = head 肩膀 (jiān bǎng) = shoulders 膝盖 (xī gài) = knees 脚 (jiǎo) = feet 眼睛 (yǎn jīng) = eyes 耳朵(ěr duo) = ears 嘴 (zuǐ) = mouth 和 (hé) = and 鼻子 (bí zi) = nose - Mandarin Chinese











Head, Shoulders, Knees and Toes...



<u>Sing along</u> to the track

Percussion Activity

Place a selection of instruments on a table.

Play a different instrument for each body part as you sing the song.

Play the different instruments again and ask the children which instrument was played for which body part.

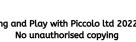
Sing the song again and invite children to play the different instruments in place of the body part.



sing with piccolo

@sing_with_piccolo







Spotify[®]

YouTube

A singing game

Sit the children in rows facing each other.

Sing the song together and then choose certain people to do the sounds that replace the body parts. In our song, woof, boing splat etc.

As you repeat the song, those children stand up and call out their sound when it's their turn.

A lot of standing and sitting and laughing!

RAINY DAY GAME



explore!

Roll out a big piece of lining paper on the table .

Someone lies on it and you draw round them. Then everyone can paint the picture and name the body parts as Click the links to they sing the song.

page

Musical Activity with a Scrunchie/Squirble or lycra

Children sit in a circle, holding the scrunchie and pass it round to the beat as they sing the song.

Remember you can use **dynamics**, singing loudly and softly and change the tempo, passing it faster or slower.

Then suggest actions for particular words e.g heads = lift up scrunchie knees and toes = row with scrunchie The rest of the time passing the scrunchie as you sing the song. Adapt to use the lycra by bouncing, swaying from side to side and up and down and rowing to and fro.



official Music Partner 2023



